# Servitization maturity model: developing distinctive capabilities for successful servitization in manufacturing companies

Koji Kimita

Department of Technology Management for Innovation, The University of Tokyo, Tokyo, Japan

Tim C. McAloone

Department of Civil and Mechanical Engineering, Technical University of Denmark, Lyngby, Denmark

Keiji Ogata

Toshiba Corporation, Tokyo, Japan, and

Daniela C.A. Pigosso Department of Civil and Mechanical Engineering, Technical University of Denmark, Lyngby, Denmark

#### Abstract

**Purpose** – This study aims to develop a systematic method called servitization maturity model to support companies in developing distinctive capabilities for successful servitization.

**Design/methodology/approach** – The concept of maturity models is adopted to support companies in developing distinctive capabilities for servitization. A systematic literature review and case study approach are employed to develop the maturity model.

**Findings** – The findings highlight 46 capabilities classified into seven categories: strategy and leadership, performance, offerings, customers, organization, network and digital technology. Furthermore, the evolutionary path is defined by combining two types of levels, i.e. capability and maturity levels, to develop these capabilities.

**Research limitations/implications** – The evolutionary path was partially validated through the application, while further investigation is required to validate the evolutionary path. Therefore, future research should investigate the further validation of the evolutionary path by conducting multiple case studies. **Practical implications** – The proposed maturity model enables companies to not only capture the bigger picture of the required capabilities without oversight, but also determine a process for improving the requisite capabilities with feasible efforts.

**Originality/value** – Existing maturity models focused on the transition from less to more advanced services. However, recent studies emphasized that companies need to determine strategies that reflect their capabilities rather than simply move toward more advanced services. Based on this assumption, this study provides successive stages that enable companies to improve their capabilities through feasible efforts.

© Koji Kimita, Tim C. McAloone, Keiji Ogata and Daniela C.A. Pigosso. Published by Emerald Publishing Limited. This article is published under the Creative Commons Attribution (CC BY 4.0) licence. Anyone may reproduce, distribute, translate and create derivative works of this article (for both

commercial and non-commercial purposes), subject to full attribution to the original publication and

authors. The full terms of this licence may be seen at http://creativecommons.org/licences/by/4.0/

Keywords Servitization, Product-service systems, Capability, Maturity model

Paper type Research paper

legalcode

P

Journal of Manufacturing Technology Management Vol. 33 No. 9, 2022 pp. 61-87 Emerald Publishing Limited 1741-038X DOI 10.1108/JMTM-07-2021-0248

This work was supported by JSPS KAKENHI Grant Number 20K12082.

61

Servitization maturity model

> Received 5 July 2021 Revised 2 October 2021 27 December 2021 Accepted 29 March 2022

#### 1. Introduction IMTM

33.9

62

Manufacturing companies are increasingly extending their product offerings with services (Davies, 2004: Kowalkowski et al., 2009: Oliva and Kallenberg, 2003: Gebauer et al., 2005: Mathieu, 2001), a phenomenon often described as servitization (Vandermerwe and Rada, 1988; Baines et al., 2017). Quantitative studies have found that providing services enables manufacturing companies to obtain financial benefits (Wise and Baumgartner, 1999; Neely, 2009; Eggert et al., 2014). Despite high expectations, many researchers have provided evidence that investment in extending a service business does not necessarily generate the expected higher returns (Gebauer et al., 2005; Fang et al., 2008; Neely, 2009; Calabrese et al., 2019). As a reason for the failure to achieve the expected benefits, many researchers have pointed out that offering products with services requires distinctive capabilities that differ from those required to develop, sell and manage a product alone. Therefore, many studies have been conducted to identify the distinctive capabilities for successful servitization, such as service development (Gebauer et al., 2008), sales (Ulaga and Reinartz, 2011), alliances (Kohtamäki et al., 2018) and digitalization (Lenka et al., 2017). However, the knowledge is fragmented in the literature. Furthermore, limited studies have discussed successive stages that enable companies to improve their capabilities through feasible efforts.

To address this problem, this study develops a systematic method to support companies in developing distinctive capabilities for successful servitization. In particular, we propose servitization maturity model based on existing maturity models (CMMI Product Team, 2010). The proposed model not only provides a comprehensive framework of distinctive capabilities for servitization, but also presents an evolutionary path toward continuous improvement. To evaluate the proposed model, it is applied to a company that aims to initiate a service business.

The remainder of this paper is organized as follows. Section 2 provides the motivation for this research based on a review of the extant literature. Section 3 introduces the research methodology adopted in this study. Section 4 proposes the maturity model and Section 5 presents the results of its application. Section 6 presents the discussion of the results.

#### 2. Research motivation based on literature review

#### 2.1 Maturity models for service business in manufacturing companies

A maturity model is a conceptual framework that assesses an organization's ability to ensure continuous improvement in a particular discipline, such as capabilities and practices (Chrissis et al., 2007). Maturity models were originally developed in the software industry so that software organizations could increase their software process capability, while currently maturity models are applied in various areas such as ecodesign (Pigosso *et al.*, 2013), service management (Forrester et al., 2011) and project management (Committee, 2003). In the field of service research, some researchers have developed maturity models that focused on service businesses in manufacturing companies (Table 1). For example, Alvarez et al. (2015) proposed a servitization maturity model for consumer durables companies. They identified 31 critical requirements that were associated with four maturity levels; prospecting, initiation, consolidation and specialization. Wikström et al. (2009) analyzed the complexity of the project delivery and the firm's degree of maturity in delivering services that consist of goodsdominant, customer-centric and business-dominant logic. Li et al. (2014) defined maturity levels for implementing manufacturing services that were classified into four categories: basic services, initial stage, growth stage and maturity stage for value-added services. Neff et al. (2014) proposed a maturity model for assessing the information systems support of service systems in the heavy equipment manufacturing industry. The model consisted of five levels ranging from rudimentary spare parts service (level 1) to managing the customer's operations (level 5). Other studies proposed maturity models focusing on specific areas.

Author	Topic	Dimensions of capabilities	Maturity levels	Dimensions of the maturity measurement	Servitization maturity model
Alvarez <i>et al.</i> (2015)	Servitization process	Market, Network, Customer, Internal	Prospecting, Initiation, Consolidation, Specialization	Maturity model processes (performing activities in a systematic manner, achieving quality, timeline and cost goals consistently and efficiently, performing activities with systematized processes and documented methods, collecting data for analyzing, controlling, predicting and planning performance systematically), Product support evolution (preventive maintenance, maintenance with included costs and maintenance)	63
Wikström <i>et al.</i> (2009)	Service provision	Goal, Value creation route, Mental process, Organizational concept, Most important process, Measures, Culture, Most important customer, Priority-setting bases, Main offering, Approach to personnel, Sales bias	Goods-dominant, Customer-centric, Business-dominant	Development of the firm's core project deliveries	
Li <i>et al</i> . (2014)	Product life cycle services	Sale profit source, Service business composition, Service process quality, Service infrastructure	Basic services, Initial stage for value-added services, Growth stage for value-added services, Maturity stage for value- added services	Quality of the services, Service operational ability	
Neff <i>et al.</i> (2014)	Information systems of service systems	Strategy (Performance measurement of industrial services), Environment and Organization (Installed base management), IT Artefact (Mobile support for the service workforce, Integration of service and product data, Data quality assurance)	Rudimentary spare parts service, Reactive maintenance service, Predictive maintenance service, Performance contracting service, Managing the customer's operations	Integration of service offering into the business model	
Adrodegari and Saccani (2020)	Servitized business model	Organization, Process management, Performance management, Capabilities, Tools	Five maturity level for each dimension, ranging from 1 (no service orientation) to 5 (highest servitization maturity)	Service orientation of each requirement	
Rapaccini et al. (2013)	New service development	Organizational approach, Resources, Customers, suppliers and other stakeholders, Performance management	Initial stage, Repeatable, Defined, Managed, Optimized	Management of processes and projects, Use of specific resources, skills and tools, Involvement of customers, suppliers and other stakeholders, Adoption of performance management systems	<b>Table 1.</b> Review of Maturity Models for
				(continued)	servitization

JMTM 33,9	Author	Topic	Dimensions of capabilities	Maturity levels	Dimensions of the maturity measurement
	Jin <i>et al.</i> (2014)	New service development	Strategy management, process formalization, knowledge management, customer involvement	Five maturity level for each dimension	Evolutionary path of practices or characteristics pertaining to the process
64	Pigosso and McAloone (2016) Paschou <i>et al.</i> (2020)	Development of Product-Service Systems Digital servitization	Customer involvement Ecodesign management practices for PSS development Strategy (Strategic orientation, Business model, Digital service ecosystem), Customer experience (Customer centricity, Customer trust), Business Processes (Production, Marketing, Human resources), Organization and Culture (Digital service mindset and culture, Governance and leadership, Organization design and talent management, Competences)	Limited, Start-up, Experienced, Expansion, Incorporation Beginner, Experienced, Leader	area Integration of environmental issues into PSS development Service Strategies (base services, intermediate services, advanced services)
Table 1.	Source(s): H	Extended from Ad	lrodegari and Saccani (2020	0)	

For example, Adrodegari and Saccani (2020) identified 85 critical requirements that were used to evaluate servitized business models in product-centric companies. Rapaccini *et al.* (2013) and Jin *et al.* (2014) focused on the maturity assessment of new service development (NSD) processes. Pigosso and McAloone (2016) identified 30 best practices for developing Product-Service Systems (PSS), which create value by integrating physical products and services (Tukker, 2004). These best practices were classified into five evolution levels (Pigosso *et al.*, 2013) for the development of environmentally sustainable PSS. Paschou *et al.* (2020) developed a maturity model for digital servitization.

#### 2.2 Research gap for developing distinctive capabilities for servitization

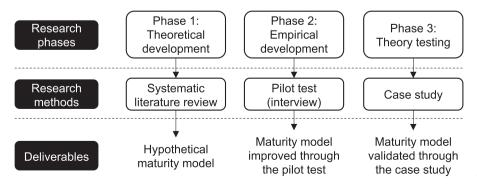
The concept of maturity models can help companies develop distinctive capabilities for servitization. Many maturity models measured the maturity based on the service orientation of strategies and offerings (Wikström et al., 2009; Li et al., 2014; Neff et al., 2014), since they assumed that a servitization proceeds linearly through along a product-service continuum from less to more advanced services (Oliva and Kallenberg, 2003). However, recent studies have revealed contrasting evidence (Lütjen et al., 2017). Raddats and Kowalkowski (2014) stated that companies need to determine strategies that reflect their capabilities and markets, rather than simply move toward more advanced services. Actually, some companies are starting to withdraw from new service offerings rather than extending their service initiatives, i.e. deservitization (Kowalkowski et al., 2017). Furthermore, pursuing more advanced services needs to consider transformation efforts, since overambitious objectives often lead to negative results (Oliva and Kallenberg, 2003; Gebauer and Fleisch, 2007). However, existing maturity models emphasized the transition toward more advanced services. Some maturity models aimed at improving capabilities gradually rather than pursing more advanced services, while these models are limited to specific capabilities, such as development (Pigosso and McAloone, 2016; Rapaccini et al., 2013; Jin et al., 2014), business

model (Adrodegari and Saccani, 2020), information systems (Neff *et al.*, 2014) and digitalization (Paschou *et al.*, 2020). Alvarez's model (Alvarez *et al.*, 2015) included relatively a broad range of capabilities but some critical capabilities were missing, such as digital capabilities (Lenka *et al.*, 2017). Therefore, existing maturity models fail to support companies to improve their capabilities through feasible efforts.

#### 3. Research methodology

This study employed the hypothetical-deductive approach to develop the maturity model. This involves the development of a conceptual and theoretical structure before empirical testing (Gill and Johnson, 2002). As shown in Figure 1, the proposed maturity model was developed through three phases: (1) theoretical development, (2) empirical development and (3) theory testing.

As review in section 2.1, many studies have been investigated for identifying the distinctive capabilities for servitization, but the knowledge is fragmented. Therefore, in the theoretical development phase (phase 1), a systematic literature review (Tranfield et al., 2003) was conducted for developing an initial maturity model. In the review, relevant papers were collected based on the following keywords: "servitization," "product-service system"," "advanced service," "service transition," and "service infusion." Papers identified with the keywords of "product service system\*" and "advanced service" were narrowed with two additional keywords: "implementation" and "transition." The database selected for this review was the ISI Web of Science because of its comprehensiveness in the researched knowledge area. Before searching articles, we set a criterion of including only articles that investigated "capabilities" requisite for servitization. The initial search produced 262 results in September 2017. From an abstract review, we excluded articles that did not explicitly contribute to capabilities for servitization. If an article's focus remained unclear, the article was included in the full paper review. As a result of the full paper review, we selected 110 articles. From a total of 110 articles, 65 were excluded because they referred capabilities that were already presented in other articles. After cross referencing with the bibliography of these articles, another 14 articles were added that were not part of the initial search but contributed to synthesize the distinctive capabilities for servitization. Furthermore, an additional review was conducted in September 2021. We collected relevant articles that were published after the first review based on the following keywords: "servitization" and "capabilit\*." The initial search produced 287 results from Web of Science. In the same manner as the first review, the abstract and full paper review were conducted, and then, another 16 articles were added. There was no review paper specific to capabilities, while some papers included this topic as a part of the review (Ruiz-Martín et al., 2021; Kohtamäki et al., 2019a).





Especially, Raddats *et al.* (2019) and Khanra *et al.* (2021) published review papers that introduced sections dedicated to these capabilities. Our full paper review included all articles introduced in these sections as well as 120 articles different from them. The final data sample thus included 75 articles that originally presented the distinctive capabilities for servitization. The selected articles were analyzed and synthesized into 46 items. Furthermore, an evolutionary path for improving these capabilities was developed based on these articles and existing maturity models, such as (CMMI Product Team, 2010; Pigosso *et al.*, 2013).

In the empirical development phase (phase 2), a pilot case study was conducted to test the initial maturity model. The company selected in the pilot case study was a multinational that provides infrastructure systems, digital products, electronic devices, and a broad range of services for these products. The method applied in this phase was qualitative due to its exploratory character. As shown in Table 2, multiple interviews were conducted to evaluate the initial model. The interviews were conducted in the single company, while individuals interviewed have been selected from different business functions, such as engineering, sales and design, who have actively participated in several service businesses. We asked interviewees to provide examples of specific initiatives corresponding to each capability in the initial maturity model. The interview was structured according to a semi-structure outline, designed in a form of protocol that represented the list of the capabilities. The interviewees declined requests to record interviews because of confidentiality reasons. Therefore, we took detailed notes during the interviews. Based on the results of interviews, we improved the framework and definitions of capabilities using three key criteria in the same manner as Tuli et al. (2007) and Ulaga and Reinartz (2011): (1) Is the capability applicable beyond a very specific context? (2) Did multiple participants mention the capability? and (3) Does the capability go beyond the obvious to provide interesting and useful conclusions? The results are presented in Sections 4.1 and 4.2, respectively.

In the theory testing phase (phase 3), the final version of the maturity model was validated by applying it to a real case of an energy management service. The case has been selected according to three criteria: (1) companies manufacturing products as well as offering services; (2) intention to improve their capabilities to offer more advanced services; (3) willingness to collaborate with the research. The objectives of this application were to assess the gaps between current and target capability levels and then collect data on the continuous improvement of these capabilities. Since organizational capabilities develop over time, a longitudinal case research design was chosen to validate the evolutionary path proposed in the maturity model. Furthermore, a single case study approach enables the collection of rich longitudinal data in a real context (Yin Robert, 1994). Interviews were conducted with the manager and the designer involved in the project who had the responsibility for designing services as well as interacting with customers and partners. Semi-structured interviews were conducted in the same manner as phase 2. The first interview was conducted in January 2019,

	Business unit/ department	Position	Length of the interview (Minutes)	Number of interviews
	Energy business	Project manager	60-120	3
	Digital business	Senior manager in industrial solution	60	4
	Design department	Designer	60-120	2
Table 2.	Digital business	General manager in sales	60	1
Profile of the pilot case	Digital business	Senior manager in engineering	60	1
study participants	Digital business	Senior manager in sales	60	1

66

IMTM

aiming at assessing the gaps between current and target capability levels. For collecting data on the improvement of the capabilities on a long-term basis, the second and third interviews were conducted in March 2020 and September 2021 respectively. These interviews lasted an average of 90 min (ranging from 60 to 120 min). We took detailed notes during the interviews instead of recording due to confidentiality reasons. The results of the application are described in Section 5.

## 4. Servitization maturity model

#### 4.1 Distinctive capabilities for servitization

Based on the results of the review, the identified capabilities are classified into seven categories: strategy and leadership, performance, offerings, customers, organization, network and digital technology. The details are as follows.

4.1.1 Strategy and leadership. Table 3 shows capabilities required for strategy and leadership. Product-service offerings require companies to collaborate with customers as well as partners such as distribution and logistics service providers. Therefore, first, the company should define a clear vision that allows customers and partners to converge their expectations and strategic direction (Ceschin, 2013). Based on this vision, new opportunities for providing services can be exploited by benchmarking competitors' services (Fischer et al., 2010). Analyzing the external environment is also important for exploitation, as changes in industry growth, technology and regulation increase the awareness of and need for services

Codes	Capabilities	References	
101	Determining a vision that clearly shows the direction of the service strategy, not only for the company, but also for clients and partners	Ceschin (2013)	
102	Benchmarking competitors' services to search for new opportunities for a service business	Fischer et al. (2010)	
103	Analyzing the effects of the external environment on the service business, such as changes in technologies and regulations	Kindström <i>et al.</i> (2013), Turunen and Finne (2014), Lertsakthanakun <i>et al.</i> (2012), Kowalkowski <i>et al.</i> (2012)	
104	Estimating how the service business might affect the company, such as obtaining economic benefits and strengthening the relationship with customers	Gebauer <i>et al.</i> (2005), Oliva and Kallenberg (2003), Gebauer <i>et al.</i> (2010), Brax <i>et al.</i> (2021)	
105	Constructing a comprehensive and consistent service portfolio to reduce the risks of the service business	Kindstrom and Kowalkowski (2014), Kindström and Kindstrom (2010), Brax <i>et al.</i> (2021)	
106	Specifying the customer segments and markets for the service business that can guarantee making a profit	Alghisi and Saccani (2015), Kindstrom and Kowalkowski (2014), Kindström and Kindstrom (2010)	
107	Defining the competitive advantage of competitors and other service providers from the viewpoint of services instead of products	Eloranta and Turunen (2015), Gebauer <i>et al.</i> (2005)	
108	Setting a service price at which price competitiveness and internal profit are compatible	Kindstrom and Kowalkowski (2014), Parida <i>et al.</i> (2014), Rapaccini (2015), Auguste <i>et al.</i> (2006), Ulaga and Reinartz (2011), Kanninen <i>et al.</i> (2017)	
109	Supporting top management's decisions on	Alghisi and Saccani (2015), Oliva et al. (2012)	
110	investment in the service business Obtaining the cooperation of key individuals and related departments within the company that are necessary for the service business	Gebauer <i>et al.</i> (2005), Kindstrom and Kowalkowski (2014), Karlsson <i>et al.</i> (2017)	Table 3.Distinctive capabilitiesrequired for strategyand leadership

Servitization maturity model

67

(Kindström et al., 2013; Turunen and Finne, 2014; Lertsakthanakun et al., 2012). The design IMTM and delivery of services require the commitment of service organizations as well as top 33.9 management and product organization. This commitment can be ensured by estimating the potential of the service business in terms of revenue, profit, customer loyalty and so on (Gebauer et al., 2005; Oliva and Kallenberg, 2003; Gebauer et al., 2010). Since requirements for services vary greatly, the company needs to develop a coherent and extensive service portfolio to fulfill different customer needs while mitigating the risks of service businesses (Kindstrom and Kowalkowski, 2014: Kindström and Kindstrom, 2010).

For strategy formulation, first, the definition of the target customer segments is crucial to ensure a critical mass of service sales to be profitable (Alghisi and Saccani, 2015; Kindstrom and Kowalkowski, 2014). Based on such targeting, competitive advantages should be defined from the viewpoint of services such as complex product-service offerings and customer/ supplier relationships to differentiate the offerings of the competitors of manufacturing companies as well as pure service providers (Gebauer et al., 2005; Eloranta and Turunen, 2015). Since value propositions focus on the availability or outcomes of product use, the company needs to adopt new pricing mechanisms based on value rather than costs (Kindstrom and Kowalkowski, 2014; Parida et al., 2014; Rapaccini, 2015). These pricing mechanisms increase the requirement to set a service price that balances competitiveness and internal profit targets (Ulaga and Reinartz, 2011; Kindstrom and Kowalkowski, 2014; Parida et al., 2014). Furthermore, to address these changes in value propositions and pricing mechanisms, the commitment and leadership of the top management are crucial to decide on additional investments in human resources and facilities (Alghisi and Saccani, 2015; Oliva et al., 2012) as well as attract and retain key individuals working in the service business (Gebauer et al., 2005; Kindstrom and Kowalkowski, 2014; Lenka et al., 2018).

4.1.2 Performance. Table 4 shows capabilities required for the performance assessment. Since service contracts are usually long term, changes in the timescale of financial flows should be considered when evaluating the return on investment of the service business (Barquet et al., 2013; Gremyr et al., 2010; Neely, 2009). Furthermore, it is important to evaluate the proportion of service businesses' revenue or profit to the total revenue or profit of the

	Codes	Capabilities	References
	201	Evaluating the return on investment of the service business considering its characteristics such as changes in the payback period	Barquet <i>et al.</i> (2013), Gremyr <i>et al.</i> (2010), Neely (2009)
	202	Evaluating the proportion of the service business' revenue or profits to the total revenue or profit of the company	Alghisi and Saccani (2015), Gebauer et al. (2005)
	203	Evaluating the environmental effects of the service business such as resource efficiency and rebound effects	Reim <i>et al.</i> (2015)
	204	Establishing key performance indicators appropriate for service operations such as the product use outcomes of individual customers	Baines and Lightfoot (2014), Reinartz and Ulaga (2008)
Table 4.	205	Adopting measurement and rewards systems encouraging employees' behaviors appropriate for service operations	Baines <i>et al.</i> (2013), Huikkola <i>et al.</i> (2016), Kindstrom <i>et al.</i> (2015), Oliva and Kallenberg (2003), Story <i>et al.</i> (2017), Auguste <i>et al.</i> (2006), Gebauer <i>et al.</i> (2010), Kanninen <i>et al.</i> (2017), Yan
Distinctive capabilities required for performance assessment	206	Balancing resources and assets to accelerate innovation in both product organizations and service organizations	<i>et al.</i> (2019) Baines <i>et al.</i> (2013), Kindstrom and Kowalkowski (2014), Kindstrom <i>et al.</i> (2015), Kindström <i>et al.</i> (2013), Story <i>et al.</i> (2017)

company, since a critical mass of service sales is needed to increase internal and external awareness about service businesses (Alghisi and Saccani, 2015; Gebauer et al., 2005). The company also needs to evaluate the various environmental aspects of the service such as resource utilization and rebound effects (Reim et al., 2015). With regard to customer aspects, performance should be measured based on the outcomes of product use (Baines and Lightfoot, 2014; Reinartz and Ulaga, 2008). Finally, service-oriented measurement and rewards systems are crucial for services to encourage and sustain the behavioral change of employees (Baines et al., 2013; Huikkola et al., 2016; Kindstrom et al., 2015). Balancing assets related to product and service innovation is also important to secure the interests of both business units (Baines et al., 2013; Kindstrom and Kowalkowski, 2014; Kindstrom et al., 2015).

4.1.3 Offerings. Table 5 shows capabilities required for developing offerings. To implement a successful strategy, designing standardized processes is necessary for delivering services effectively at low cost (Alghisi and Saccani, 2015; Kindstrom and Kowalkowski, 2014; Oliva and Kallenberg, 2003). To customize offerings to individual customers, modularized product and service components should be designed to ensure the transferability of offerings across markets (Adrodegari and Saccani, 2017; Alghisi and Saccani, 2015; Gremyr et al., 2010). Product characteristics should also be aligned with services to integrate both components synergistically, e.g. maintainability and serviceability, which could help differentiate the company's services from those of pure service suppliers (Adrodegari and Saccani, 2017; Baines et al., 2009b; Kindstrom and Kowalkowski, 2014). The customer fit of the service can be ensured

Codes	Capabilities	References
3P1	Standardizing service operations to realize high- quality and high-efficiency services	Alghisi and Saccani (2015), Kindstrom and Kowalkowski (2014), Oliva and Kallenberg (2003), Auguste <i>et al.</i> (2006), Manresa <i>et al.</i> (2020), Valtakoski and Witell (2018)
3P2	Modularizing service content to ensure that customization and scaling are compatible	Adrodegari and Saccani (2017), Alghisi and Saccani (2015), Gremyr <i>et al.</i> (2010), Kucza and Gebauer (2011), Qi <i>et al.</i> (2020), Sousa and da Silveira (2017), Kohtamäki (2020)
3P3	Aligning product specifications with services to generate synergy via the combination of products and services	Adrodegari and Saccani (2017), Baines <i>et al.</i> (2009b), Kindstrom and Kowalkowski (2014), Reim <i>et al.</i> (2015), Story <i>et al.</i> (2017), Ulaga and Reinartz (2011), Beltagui (2018), Sousa and da Silveira (2017), Ceci and Masini (2011)
3P4	Developing services together with customers and stakeholders that have detailed knowledge on customers such as frontline employees to fulfill customer requirements	Alghisi and Saccani (2015), Baines <i>et al.</i> (2009), Coreynen <i>et al.</i> (2017), Kindstrom and Kowalkowski (2014), Kindström <i>et al.</i> (2013), Parida <i>et al.</i> (2014), 2015)Parida <i>et al.</i> , 2015, Ulaga and Reinartz (2011), Kindstrom and Kowalkowski (2009), Huikkola and Kohtamaki (2017), Raddats <i>et al.</i> (2017)
3P5	Developing services together with stakeholders that take responsibility for selling and providing services to enhance their commitment	Alghisi and Saccani (2015), Lofberg <i>et al.</i> (2010), Raddats <i>et al.</i> (2017), Reim <i>et al.</i> (2015), Cavalieri and Pezzotta (2012), Karlsson <i>et al.</i> (2017), Lütjen <i>et al.</i> (2019)
3P6	Evaluating the risks relating to product failure and service operations to take preventive measures against them	Alghisi and Saccani (2015), Paiola <i>et al.</i> (2013), Rapaccini (2015), Story <i>et al.</i> (2017), Ulaga and Reinartz (2011), Raddats <i>et al.</i> (2017), Brax (2005)
3P7	Understanding the legal barriers to promoting and diffusing services to take preventive measures against them	Ceschin (2013), Lütjen <i>et al.</i> (2019)

Servitization maturity model

69

through the involvement in the development process of customers (Baines et al., 2009a, b; Corevnen et al., 2017; Kindstrom and Kowalkowski, 2014), local organizations (Parida et al., 2015: Huikkola and Kohtamaki. 2017) and partners (Alghisi and Saccani. 2015: Kindström et al. 2013; Chen et al., 2021). Involving service network partners in the development process can also increase their commitment to the service (Alghisi and Saccani, 2015; Lofberg *et al.*, 2010; Raddats et al., 2017). As mentioned above, many services adopt new pricing mechanisms based on value rather than cost. To maintain internal profit targets, it is thus crucial to assess and mitigate the risks of service operations and product failures to achieve contractually agreed outcomes (Alghisi and Saccani, 2015; Paiola et al., 2013; Rapaccini, 2015). The promotion and diffusion of services often increase demand for relaxing existing regulations or introducing new one. Therefore, it is important to detect regulatory barriers and develop adequate countermeasures in the development process (Ceschin, 2013).

4.1.4 Customers. Table 6 shows capabilities related to customers of service businesses. Building in-depth knowledge on customers' needs and operating processes is crucial for designing and selling new services (Alghisi and Saccani, 2015; Gebauer et al., 2005; Kindstrom and Kowalkowski, 2014). The key decision-makers when purchasing services could differ from those when purchasing products. Therefore, selling services requires access the right decision-makers in the customer's organization (Ulaga and Reinartz, 2011; Corevnen et al., 2017). The intangible value of services can then be visualized to help customers understand the benefits (Reinartz and Ulaga, 2008; Kindström and Kindstrom, 2010; Ulaga and Reinartz, 2011). Since many services include co-production and/or co-creation activities with customers, the company needs to provide appropriate information or education to customers to enhance their willingness and ability to participate in these activities (Rönnberg-Sjödin, 2013; Kindstrom and Kowalkowski, 2014; Raddats et al., 2017). Furthermore, adequate operational links and information exchange with customers build closer relationships with them (Grönroos and Helle, 2010; Bastl et al., 2012; Barquet et al., 2013).

	Codes	Capabilities	References
	3C1	Accumulating the customer-related knowledge necessary for services such as customer requirements and product operations	Alghisi and Saccani (2015), Gebauer <i>et al.</i> (2005), Kindstrom and Kowalkowski (2014), Kindström <i>et al.</i> (2013), Neu and Brown (2005), Parida <i>et al.</i> (2014), Sjödin <i>et al.</i> (2016), Kindström and Kindstrom (2010), Kanninen <i>et al.</i> (2017)
	3C2	Accessing the key individuals in the customer's organization who make service procurement decisions	Coreynen et al. (2017), Ulaga and Reinartz (2011)
	3C3	Visualizing service values so that customers can adequately understand the benefits	Alghisi and Saccani (2015), Reinartz and Ulaga (2008), Coreynen <i>et al.</i> (2017), Kindstrom and Kowalkowski (2014), Kindstrom <i>et al.</i> (2015), Rapaccini (2015), Ulaga and Reinartz (2011), Kindström and Kindstrom (2010), Huikkola and Kohtamaki (2017), Kanninen <i>et al.</i> (2017)
	3C4	Providing suitable information and education to customers to increase their motivation as well as improve the abilities required for services	Kindstrom and Kowalkowski (2014), Raddats et al. (2017), Rönnberg-Sjödin (2013), Brax (2005)
Table 6.Distinctive capabilitiesrelated to customers ofservice businesses	3C5	Determining the operational links and information exchange with customers to build closer relationships with them	Baines and Lightfoot (2014), Barquet <i>et al.</i> (2013), Bastl <i>et al.</i> (2012), Bohm <i>et al.</i> (2017), Gebauer <i>et al.</i> (2013), Grönroos and Helle (2010), Reim <i>et al.</i> (2015), Sjödin <i>et al.</i> (2016), Smith <i>et al.</i> (2014), Huikkola and Kohtamaki (2017)

70

IMTM

4.1.5 Organization. Table 7 shows capabilities related to the organization of the company. For designing, selling and delivering services as well as building relationships with customers, the company needs to recruit different staff members for services than those for products. In particular, a dedicated service salesforce should be recruited and/or trained to acquire new competencies to be able to access the key decision-makers in the customer's organization and communicate the service value (Baines et al., 2009a, b; Gebauer et al., 2005; Huikkola et al., 2016). Service technicians and frontline employees should also be recruited and/or trained, since they need to have technical skills related to products as well as the competencies to interact with customers (Baines and Lightfoot, 2014; Baines et al., 2013; Gebauer et al., 2013). Facilities located physically close to a customer's operations are considered as crucial for ongoing product and service improvements, since the company can respond quickly (Baines et al., 2012; Baines and Lightfoot, 2014; Baines et al., 2009a, b). The decentralization of service initiatives to the local organization is also important, since service development often takes place locally through interactions with key customers (Alghisi and Saccani, 2015; Kindstrom and Kowalkowski, 2014; Kindström et al., 2013). Finally, it is necessary to define the organizational distinctiveness between the product and service businesses in order to make these decisions quickly and protect the emerging service culture (Gremvr et al., 2010; Huikkola et al., 2016; Oliva and Kallenberg, 2003). The service organization must also share the requisite resources with the product organization, since cross-functional integration is essential for selling, developing and delivering services (Adrodegari and Saccani, 2017; Baines et al., 2009b; Corevnen et al., 2017).

4.1.6 Network. Table 8 shows capabilities related to the network of partners for productservice offerings. Collaborating with third-party suppliers allows the company to overcome the lack of required competencies in-house and share the risks and responsibilities of the

Codes	Capabilities	References	
301	Recruiting and training a dedicated salesforce that has the skills and knowledge necessary for selling services	Baines <i>et al.</i> (2009), Gebauer <i>et al.</i> (2005), Huikkola <i>et al.</i> (2016), Kindstrom <i>et al.</i> (2015), Oliva and Kallenberg (2003), Paiola <i>et al.</i> (2013), Ulaga and Reinartz (2011), Auguste <i>et al.</i> (2006), Baik <i>et al.</i> (2019), Dang <i>et al.</i> (2019), Jovanovic <i>et al.</i> (2019), Yan <i>et al.</i> (2019)	
302	Recruiting and training service technicians (frontline employees) who have the skills and knowledge necessary for service provision	Baines and Lightfoot (2014), Baines <i>et al.</i> (2013), Gebauer <i>et al.</i> (2013), Huikkola <i>et al.</i> (2016), Neu and Brown (2005), Parida <i>et al.</i> (2014), Ulaga and Reinartz (2011), Baik <i>et al.</i> (2019), Dang <i>et al.</i> (2019), Jovanovic <i>et al.</i> (2019), Brax (2005)	
3O3	Deploying the facilities necessary for services physically close to a customer's operations	Baines <i>et al.</i> (2012), Baines and Lightfoot (2014), Baines <i>et al.</i> (2009), Oliva and Kallenberg (2003), Story <i>et al.</i> (2017), Kindstrom and Kowalkowski (2009)	
304	Decentralizing the decision-making authority regionally to develop new or improve current services	Alghisi and Saccani (2015), Kindstrom and Kowalkowski (2014), Kindström <i>et al.</i> (2013), Neu and Brown (2005), Kindstrom and Kowalkowski (2009)	
305	Defining the organizational distinctiveness between the product and service businesses to establish a service culture	Gremyr <i>et al.</i> (2010), Huikkola <i>et al.</i> (2016), Oliva and Kallenberg (2003), Gebauer <i>et al.</i> (2010), Oliva <i>et al.</i> (2012), Fischer <i>et al.</i> (2010), Kohtamäki (2020)	
306	Sharing the resources necessary for the service business between the product and service organizations	(2020) Adrodegari and Saccani (2017), Baines <i>et al.</i> (2009), Coreynen <i>et al.</i> (2017), Gebauer <i>et al.</i> (2005), Neu and Brown (2005), Parida <i>et al.</i> (2014), Story <i>et al.</i> (2017), Kohtamäki (2020)	Table 7.Distinctive capabilitiesrelated to theorganization of thecompany

Servitization maturity model

JMTM 33,9	Codes	Capabilities	References
00,0	3N1	Accumulating the partner-related knowledge required for services such as partners' goals, competencies and directions for growth	Kindstrom and Kowalkowski (2014), Kindström et al. (2013), Oliva and Kallenberg (2003), Parida et al. (2014), Sjödin et al. (2016), Lütjen et al. (2019), Raddats et al. (2017)
72	3N2	Determining the processes outsourced to external partners considering the benefits and risks of the service business	Alghisi and Saccani (2015), Huikkola <i>et al.</i> (2016), Kindstrom and Kowalkowski (2014), Kindström <i>et al.</i> (2013), Story <i>et al.</i> (2017), Fischer <i>et al.</i> (2010), Perona <i>et al.</i> (2017), Lütjen <i>et al.</i> (2019)
	3N3	Identifying optimum partners to compensate for the resources and competencies lacking in the company	Barquet <i>et al.</i> (2013), Parida <i>et al.</i> (2014), Reim <i>et al.</i> (2015), Kindström and Kindstrom (2010), Wei <i>et al.</i> (2020), Lütjen <i>et al.</i> (2019)
	3N4	Establishing the optimum incentives for partners to avoid competition with them	Alghisi and Saccani (2015), Kindstrom and Kowalkowski (2014), Parida <i>et al.</i> (2014), Sjödin <i>et al.</i> (2016), Turunen and Finne (2014)
Table 8.	3N5	Training partners to maintain service quality standards	Alghisi and Saccani (2015), Kucza and Gebauer (2011), Oliva and Kallenberg (2003), Paiola <i>et al.</i> (2013), Parida <i>et al.</i> (2014)
Distinctive capabilities related to the network of partners for product- service offerings	3N6	Sharing knowledge and mutual learning to construct long-term relationships with partners	<ul> <li>(2013), Fanda et al. (2014)</li> <li>Chen et al. (2016), Huikkola et al. (2016), Paiola et al. (2013), Raddats et al. (2017), Reim et al. (2015), Story et al. (2017), Kohtamäki et al. (2018)</li> </ul>

offerings (Huikkola and Kohtamaki, 2017). To collaborate with suppliers, first, the company needs to understand their goals, competencies and directions for growth (Kindstrom and Kowalkowski, 2014; Kindström *et al.*, 2013; Oliva and Kallenberg, 2003). This knowledge enables it to determine the processes that should be strategically assumed in house and those to be outsourced to partners (Alghisi and Saccani, 2015; Huikkola *et al.*, 2016; Kindstrom and Kowalkowski, 2014), as well as identify partners able to compensate for the lack of internal competencies and resources (Barquet *et al.*, 2013; Parida *et al.*, 2014; Reim *et al.*, 2015). When a supplier has already offered the service independently, it is necessary to leverage on the long-term benefits of becoming a partner to avoid supplier competition (Alghisi and Saccani, 2015; Kindstrom and Kowalkowski, 2014; Parida *et al.*, 2014). Since the network consists of various partners, they should be trained to maintain consistent service quality across markets (Alghisi and Saccani, 2015; Kucza and Gebauer, 2011; Oliva and Kallenberg, 2003). Furthermore, mutual learning with partners enables knowledge to be shared and durable relationships created (Chen *et al.*, 2016; Huikkola *et al.*, 2016; Paiola *et al.*, 2013).

4.1.7 Digital technology. Table 9 shows capabilities related to the digital technologies used in product-service offerings. Digital technologies have been attracting attention for supporting servitization processes, that is, digital servitization (Sklyar *et al.*, 2019; Kohtamäki *et al.*, 2019b). Before using digital technologies, first, the company must define data protection and use agreements for sharing product and service data with customers and partners (Schroeder and Kotlarsky, 2015; Sjödin *et al.*, 2021). The integration of sensors and digital technology into products enables the company to measure the operational performance and condition of the products with low human intervention (Alghisi and Saccani, 2015; Lenka *et al.*, 2017; Lightfoot *et al.*, 2011). These collected product and service data can be used to not only improve service operations (Adrodegari and Saccani, 2017; Barquet *et al.*, 2013; Belvedere *et al.*, 2013) and product design (Baines and Lightfoot, 2014; Parida *et al.*, 2009a, b; Gebauer *et al.*, 2005) and identify new business opportunities (Alghisi and Saccani, 2015; Lenka *et al.*, 2017; Ulaga and Reinartz, 2011).

Codes	Capabilities	References	Servitization maturity model
3D1	Building consensus with customers and partners on the usage and protection of product- and service-related data	Schroeder and Kotlarsky (2015), Sjödin <i>et al.</i> (2021)	maturity model
3D2	Integrating digital technologies and sensors into products to acquire the data necessary for service operations	Alghisi and Saccani (2015), Lenka <i>et al.</i> (2017), Lightfoot <i>et al.</i> (2011), Naik <i>et al.</i> (2017), Fischer <i>et al.</i> (2010)	73
3D3	Using the collected data on products and services to efficiently and effectively carry out service operations	Adrodegari and Saccani (2017), Barquet <i>et al.</i> (2013), Belvedere <i>et al.</i> (2013), Gebauer <i>et al.</i> (2013), Kowalkowski <i>et al.</i> (2013), Lenka <i>et al.</i> (2017), Lightfoot <i>et al.</i> (2011), Schroeder and Kotlarsky (2015), Huikkola and Kohtamaki (2017), Sjödin <i>et al.</i> (2021), Kanninen <i>et al.</i> (2017)	
3D4	Using the collected data on products and services to improve product design	Baines and Lightfoot (2014), Parida <i>et al.</i> (2014), Hallstedt <i>et al.</i> (2020)	
3D5	Using the collected data on products and services to construct long-term relationships with clients	Baines et al. (2009), Gebauer et al. (2005)	Table 9.
3D6	Using the collected data on products and services to search for new opportunities for the service business	Alghisi and Saccani (2015), Lenka <i>et al.</i> (2017), Ulaga and Reinartz (2011), Naik <i>et al.</i> (2017), Schroeder and Kotlarsky (2015), Sjödin <i>et al.</i> (2021), Hasselblatt <i>et al.</i> (2018), Chen <i>et al.</i> (2020)	Distinctive capabilities related to the digital technologies used in product-service offerings

## 4.2 Evolutionary path for capability development

4.2.1 Overview. In the same manner as existing maturity models (CMMI Product Team, 2010), the proposed model adopts the concept of levels that describe an evolutionary path for developing capabilities. The evolutionary path is defined by combining two types of levels: capability and maturity levels. Capability levels are applied to an individual's capability, representing the extent to which the capability is improved. On the contrary, maturity levels represent successive stages ranging from initiating a single project to optimizing multiple service businesses. Each maturity level defines the scope of capabilities that should be improved to take the company to the next stage.

4.2.2 Capability levels. Capability levels are defined based on existing maturity models (CMMI Product Team, 2010) that evaluate each capability from the viewpoint of the formalization of processes required to exert the capability. As shown in Table 10, the model defines four capability levels, which are numbered from 0 to 3.

Capability level 0 corresponds to the situation in which the process is not performed. Capability level 1 is characterized as a process performed by some individuals in an ad hoc manner, while not yet formalized and systematized. This situation is unstable and has poor continuity if the process is not institutionalized at levels 2 and 3. At capability level 2, the process is managed in isolated projects, where the performed process is planned and executed

Capabili	ty levels	Descriptions	_
Level 0 Level 1	Incomplete Performed in an ad hoc way	Process is not performed or is performed incompletely Process is performed by some individuals in an ad hoc way	
Level 2	Managed in isolated projects	Process is planned and executed with policy in isolated projects	
Level 3	Defined as organizational standards	Process is tailored from the organization's set of standard processes	Table 10.Definition of capability
Source	(s): Extended from CMMI Product	Team (2010)	levels

in accordance with policy. At capability level 3, the process is defined as an organizational standard; therefore, each project manages a process tailored from the organization's set of standard processes. Therefore, processes at capability level 3 are more consistent across the organization than those at level 2. Capability levels are used not only to assess the organization's current situation, which is called the current profile, but also to define their target state, which is called the target profile.

4.2.3 Maturity levels. Maturity levels define the successive stages of target capability levels, enabling a focus on the company's capability development efforts for a manageable number of capabilities at a time. Based on the literature review and the pilot case study, maturity levels are defined by three dimensions based on the degree of stakeholder involvement (Oliva and Kallenberg, 2003; Ceschin, 2013; Story *et al.*, 2017), product and service business integration (Kindström and Kindstrom, 2010; Huikkola *et al.*, 2016; Kindström *et al.*, 2013; Story *et al.*, 2017), and knowledge and data acquisition and use (Ceschin, 2013; Coreynen *et al.*, 2017). As shown in Table 11, these dimensions define five stages of the proposed maturity levels: initial, managed, defined, quantitatively managed and optimizing. Each maturity level is associated with the capabilities that should be developed in each stage. The details of each stage are as follows.

Maturity level 1 – Initial: Companies with little experience in service businesses should begin by increasing awareness about their service businesses within the company. For this purpose, maturity level 1 requires the development of capabilities to estimate the potential economic benefits of service businesses (104) by benchmarking competitors' services (102) and analyzing the external environment such as technology trends, deregulation, strengthening and other service businesses (103).

Maturity level 2 – Managed: The first step in initiating a service business is to launch pilot projects to confirm the potential benefits. Therefore, this stage needs to improve the processes to be performed by project teams, including those that define the competitive advantage of services (107) and target customer segments (106). Furthermore, it is also necessary to define the appropriate key performance indicators to evaluate pilot projects (204). These indicators can be used to improve processes that not only develop offerings such as standardizing service operations (3P1) and modularizing service content (3P2), but also understand the legal barriers to promoting and diffusing the offerings (3P7). Pilot projects enable companies to determine the processes to be outsourced to external partners (3N2) and identify suitable customers (3C2) and partners (3N3) based on their knowledge (3C1 and 3N1) accumulated through projects.

Maturity level 3 – Defined: The knowledge and data obtained from pilot projects enable the company to manage service projects proactively; hence, organizational processes and structures can be aligned with those of the service business to achieve the expected benefits. The scope of this alignment includes not only the processes and structure of the company but also those of customers and partners. Therefore, maturity level 3 focuses on the process improvement of the whole organization, customers and partners, while maturity level 2 focuses on the process improvement of top management (109) and key individuals (110) to improve the processes of product-service alignment (3P3), human resource development (3O1 and 3O2) and facility deployment (3O3). It is also necessary to improve the processes for enhancing customer and partner commitment through their involvement in service development (3P4 and 3P5), education and training (3C4 and 3N5) and optimum incentives (3N4). For these process improvements, the company needs to determine a vision that clearly shows the direction of the service strategy not only for itself but also for customers and partners (101).

IMTM

Were a source of the service business integration Knowledge and data acquisation and data acquisition and use fries of trategy and Leadership ities acquisition and use business integration (Organization Offerings Offerings Offerings Digital technology Digital technology	Maturity level 1 Initial	Maturity level 2: Managed	Maturity level 3: Defined	Quantitatively managed	Maturity level 5: Optimizing
Knowledge and data acquisition and use Strategy and Leadership Performance Offerings Customers Organization Network Network	Stakeholders related to project teams Isolated service businesses	t teams	All relevant stakeholders withi	All relevant stakeholders within the company, customers and partners Multi husio	bartners Multiple product and service husineses
Strategy and Leadership Performance Offerings Organization Network Digital technology	Reactive		Proactive	Predictive	6000110000
Performance Offerings Customers Organization Network Digital technology	Service benchmarking (102)	Service customer	Service vision determination	Service price determination	Service portfolio management
Performance Offerings Organization Digital technology distri	External environmental analysis (103) Service potential estimation (104)	segmentation (100) Service competitiveness definition (107)	(101) Top management decision support (109) Key individual cooperation (110)	(ont)	(m))
M		Service indicator definition (204)	(1)	Service investment evaluation (201) Environmental effect evaluation (203)	Service ratio evaluation (202) Service-oriented measurement (205) Product-service innovation (206)
M		Service operation standardization (3P1) Service content modularization (3P2)	Product-service alignment (3P3) Customer involvement (3P4)	Service risk assessment (3P6)	
M		Legal barrier understanding	Partner involvement (3P5)		
M		Customer knowledge accumulation (3C1) Customer across (3C9)	Customer education (3C4)	Service value visualization (3C3)	Customer relationship building (3C5)
M			Service salesforce development (301) Service technician development (302) Service facility deployment		Decision-malking decentralization (304) Organizational distinctiveness definition (305) Organizational resource sharing
M		Partner knowledge accumulation (3N1) Outsourcing determination (3N2)	(303) Partner incentive determination (3N4) Partner training (3N5)		(306) Partner relationship building (3N6)
M		Partner identification (3N3)			
distir				Data use agreement (3D1) Digital technology integration (3D2)	Data use for customer relationships (3D5)
distir				Data use for service operations (3D3) Data use for product design (3D4)	Data use for new business (3D6)
distiı					
laturity l					Servitiz maturity i
oving the babilities					zation model 75

Maturity level 4 – Quantitatively managed: This stage aims to develop capabilities that enable the company to manage the service business based on quantitative data. For this purpose, the company needs to build consensus on data use and protection (3D1) and then integrate digital technologies into the product (3D2) to monitor product conditions and operational performance. This enables the company to determine a service price (108), reduce the risks of product failure and service operations (3P6) and visualize the service value for customers (3C3). The data are also effective for evaluating the economic and environmental benefits of service businesses (201 and 203), thereby improving existing offerings (3D3 and 3D4).

Maturity level 5 – Optimizing: To optimize the financial benefits of service businesses within the company, this stage aims to improve processes across multiple service businesses as well as product and service businesses. For this purpose, it is crucial to not only activate the collaboration between the product and service organizations (306), but also optimize the organizational design through organizational distinctiveness (305) and the decentralization of service initiatives (304). It is also important to manage a service portfolio (105) and balance resources and assets in both the product and the service organizations (206) to reduce the risks of the service business and accelerate both product and service innovation. Furthermore, adopting service-oriented measurement can increase the internal and external awareness of service businesses (202 and 205). Data and knowledge can be used not only to build long-term relationships with customers (3C5 and 3D5) and partners (3N6), but also to identify new business opportunities (3D6).

Each of these stages defines the target capability level, as shown in Table 12. For example, to achieve maturity level 1, all the capabilities assigned to this maturity level should achieve capability level 2. To achieve maturity level 2, all the capabilities at this maturity level should achieve capability level 2 and those at maturity level 1 should achieve capability level 3. As the maturity level increases, higher capability levels must be achieved. Eventually, all the capabilities must achieve capability level 3 for maturity level 5.

#### 5. Application of servitization maturity model

#### 5.1 Case description

The case company is a multinational that provides infrastructure systems, digital products, electronic devices and a broad range of services for these products. Currently, services are crucial for its business. For example, it has invested in cyber-physical systems to collect data from physical products, recognize and analyze them with digital technologies and provide feedback to the physical world. Cyber-physical systems aim to not only improve products but also solve customers' problems across many business domains. For this purpose, they need to improve their capabilities to offer more advanced services such as performance-based contracting.

In this application, we focused on an advanced service project in the company, namely, a management system for zero-emission fuel in the energy business domain. The system includes not only a product that uses renewable energy to produce and store zero-emission fuel, but also a service that monitors the consumption and storage of electricity for running a zero-emission fuel in the optimal range to reduce the cost of electricity while cutting  $CO_2$  emissions. The objectives of this application were to assess the gaps between the current and target capability levels and then develop projects to fill these gaps. The details of the results are as follows.

#### 5.2 Results of the application

5.2.1 Gaps between the current and target capability levels. We asked interviewees to provide examples of specific initiatives corresponding to each capability in the maturity model and

IMTM

							Servitization
' level	Maturity Level 5	Capability level 3	Capability level 3	Capability level 3	Capability level 3	Capability level 3	maturity model
each maturity	Maturity Level 4	Capability level 3	Capability level 3	Capability level 3	Capability level 2		77
Capability level to be achieved at each maturity level	Maturity Level 3	Capability level 3	Capability level 3	Capability level 2			
ility level to b	Maturity Level 2	Capability level 3	Capability level 2				
Capabi	Maturity Level 1	Capability level 2					
	Capabilities associated with each maturity level	<i>Strategy and Leadership</i> : Service benchmarking (102), External environmental analysis (103), Service potential estimation (104)	Strategy and Leadership: Service customer segmentation (106), Service competitiveness definition (107) Service competitiveness definition (204) <i>Performance</i> : Service operation standardization (3P1), Service content modularization (3P2), Legal barrier understanding (3P1), Customer access (3C2) <i>Customers</i> : Customer knowledge accumulation (3N1), Outsourcing determination (3N2), Partner identification (3N1), Outsourcing determination (3N2), Partner identification (3N1), Outsourcing determination	<ul> <li>Strategy and Leadership: Service vision determination (101), Top management decision support (109), Key individual cooperation (110)</li> <li>Offerings: Product-service alignment (3P3), Customer involvement (3P4), Partner involvement (3P5)</li> <li>Customers: Customer education (3C4)</li> <li>Organization: Service salesforce development (3O1), Service technician development (3O2), Service facility deployment (3O3)</li> <li>Network: Partner incerive determination (3N4), Partner training (3N5)</li> </ul>	<ul> <li>Strategy and Leadership: Service price determination (108)</li> <li>Performance: Service investment evaluation (201), Environmental effect evaluation (203)</li> <li>Offerings: Service risk assessment (3P6)</li> <li>Customers: Service value visualization (3C3)</li> <li>Customers: Service value sequeement (3D1), Digital technology: Data use agreement (3D3), Data use for product design (3D4)</li> </ul>	<ul> <li>Strategy and Leadership: Service portfolio management (105)</li> <li>Performance: Service ratio evaluation (202), Service-oriented measurement (205), Product-service innovation (206)</li> <li>Customers: Customer relationship building (3C5)</li> <li>Organization: Decision-making decentralization (3O4), Organizational distinctiveness definition (3O5), Organizational resource sharing (3O6)</li> <li>Network: Pattner relationship building (3N6)</li> <li>Digital technology: Data use for customer relationships (3D5), Data use for new business (3D6)</li> </ul>	
		Maturity Level 1	Maturity Level 2	Maturity Level 3	Maturity Level 4	Maturity Level 5	Table 12.Target capabilitylevels at eachmaturity level

then investigated the formalization of processes for these initiatives. Capabilities that no initiatives existed were judged as capability level 0, while those that the processes for the initiatives were performed in an ad hoc manner were judged as capability level 1. For the determination of whether a capability was judged as capability level 2, this application focused on the project of the management system for zero-emission fuel. Namely, capabilities that formalized processes existed in the project were judged as capability level 2. Furthermore, if the process was standardized and consistent across multiple projects in the energy business unit, its relevant capability was judged as capability level 3. Based on the criteria, data on the current situation of each capability were basically collected from the interview with the project manager, since he took responsibility for managing all processes of the project and had enough information on the entire situation. Furthermore, some capabilities were performed by the design department that was a cross-functional team across multiple business units. Therefore, we also conducted the interview with the designer who was involved in the project. Based on the results of the interviews, the current capability levels, i.e. current profile, were judged by two servitization experts to ensure coherence and consistency. After the judgment, we provided the project manager with a summary report that included the current capability levels and examples of initiatives, thereby confirming the result of the company's current profile. In the same manner as Pigosso et al. (2013), the company's current profile was outlined using a maturity radar, as shown in Figure 2. The codes in the radar represent the capabilities and the scale of the axis corresponds to the capability levels. As a result, 14 capabilities were judged as capability level 2, that is, managed in isolated projects. For example, "customer knowledge accumulation (3C1)" was evaluated at capability level 2, as the design team managed a process based on user-centered design (Abras et al., 2004) to exert this capability. On the contrary, 17 capabilities were judged as capability level 1 (performed in an ad hoc manner) and the others were level 0 (incomplete). No capabilities at capability level 3 were found in the interviews, since the company was still in the early stages of servitization.

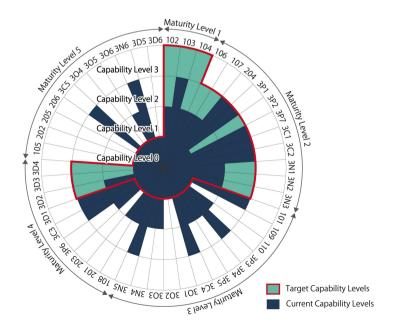
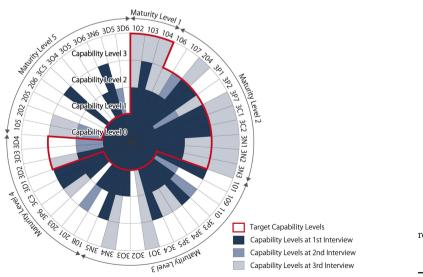


Figure 2. Maturity radar of the current and target profiles

**IMTM** 

Subsequently, the target profile was defined based on the current profile. The target profile can be defined based on the maturity levels and strategic direction of the company. The company had started to launch pilot projects to validate its potential benefits, thereby some capabilities associated with maturity level 2 were already performed with policies in the project, i.e. capability level 2. Based on this situation, the target maturity level was determined to be level 2. Therefore, the target level of the capabilities associated with maturity level 2 was defined as capability level 2. On the contrary, the capabilities associated with maturity level 1 should achieve capability level 3. Furthermore, the target profile was customized based on the orientation of the company's service strategies. Since the company has invested in cyberphysical systems to improve products and services based on the collected data, the priority was to improve capabilities related to digital technologies such as digital technology integration (3D2) and data use for service operations (3D3). Finally, the target profile was outlined in a maturity radar, as shown in Figure 2.

5.2.2 Capability improvement on a long-term basis. For collecting data on the improvement of the capabilities on a long-term basis, we conducted the second and third interviews with the same manager. In the same manner as the first one, capability levels were judged and outlined as shown in Figure 3. At the first interview, the target maturity level was defined as level 2. As a result of continuous improvement efforts, the energy business unit had achieved the target maturity level. In the maturity model, we assumed that the capabilities at maturity level 2 could be improved at a relatively early stage by stakeholders involved in pilot projects. This assumption was empirically supported by this application. After the first interview, the company had initiated regular meetings to share knowledge on several projects related to zero-emission fuel in the energy business domain. This enabled them to formalize processes to exert the capabilities at maturity level 2. Furthermore, the company also improved some capabilities at maturity level 3 that should involve all relevant stakeholders within the company, such as service salesforce development (301). This led to further improvement in capabilities at maturity level 2. For example, they formalized a process to recruit and train salesforce for service business in the energy business unit (301). This enabled them to improve processes to accumulate knowledge on customers (3C1) and access to key



Servitization maturity model

79

Figure 3. Maturity radar of the result of the continuous capability improvement individuals in customer's organization (3C2). This result also supports the assumption on evolutionary path in the maturity model.

#### 6. Discussion on the application results

#### 6.1 Theoretical implications

The major theoretical contribution of this research lies in the following two aspects. First, the proposed maturity model provides a comprehensive framework of distinctive capabilities for servitization based on the systematic literature review. A few models focused on the entire capabilities for servitization, such as (Alvarez *et al.*, 2015; Adrodegari and Saccani, 2020), while some important capabilities were missing in these existing models.

Second, the proposed model defined an evolutionary path for improving capabilities where maturity levels were defined as the successive stages of target capability levels. This assumption was partially supported by the empirical application. For example, capabilities at maturity level 2 were improved at a relatively early stage, such as customer knowledge accumulation (3C1). Furthermore, improving capabilities at higher maturity level led to further improvement in those at lower level. For example, improving capabilities at maturity level 3, such as service salesforce development (3O1), enabled further improvements in those at maturity level 2, such as customer knowledge accumulation (3C1). This enables companies to improve capabilities through feasible efforts. This could be difficult for existing methods, since they defined maturity levels based on the transition from less to more advanced services.

#### 6.2 Practical implications

Through the application to the real-world case, we found the effectiveness of the proposed maturity model in the following ways. First, the model enables companies to capture the bigger picture of the required capabilities without oversight. For example, in the case company, the awareness of improving "service competitiveness definition (107)" was limited before the application, since it had been defining the comparative advantage from a product perspective, e.g. technological superiority. However, many studies have emphasized the importance of defining competitive advantage from the viewpoint of services to allow a company to differentiate its offerings from competitors among both manufacturing companies and pure service providers (Gebauer *et al.*, 2005; Eloranta and Turunen, 2015). The results of assessing the company's current maturity profile enabled the manager to recognize the importance of improving this capability.

Second, the model can determine a process for improving the requisite capabilities through feasible efforts. For example, in the application, 32 capabilities were judged as capability level 0 or 1. It was difficult for the company to improve all these capabilities simultaneously. Based on the results of analyzing the gap between the current and target maturity profiles, it was suggested to improve the capabilities associated with maturity levels 1 and 2. This enabled the design team to find the relevant capabilities to be prioritized for improvement, such as top management decision support (109) and key individual cooperation (110).

#### 6.3 Limitations and further research directions

In the application, some limitations of the proposed maturity model were noted. Through the application, it was found that guidance was required to understand the capabilities correctly before applying the maturity model. Additional support is also necessary to determine the target profile, enabling companies to select capabilities to be improved based on their strategies. Furthermore, the evolutionary path was partially validated through the

IMTM

application, while further investigation is required to validate the evolutionary path. Servitization Therefore, future research should investigate the further validation of the evolutionary path maturity model by conducting multiple case studies.

#### References

- Abras, C., Maloney-Krichmar, D. and Preece, J. (2004), "User-centered design', Bainbridge, W. Encyclopedia of human-computer interaction. Thousand Oaks: Sage Publications", *Citeseer*, Vol. 37 No. 4, pp. 445-456.
- Adrodegari, F. and Saccani, N. (2017), "Business models for the service transformation of industrial firms", Service Industries Journal, Taylor & Francis, Vol. 37 No. 1, pp. 57-83.
- Adrodegari, F. and Saccani, N. (2020), "A maturity model for the servitization of product-centric companies", *Journal of Manufacturing Technology Management*, Emerald Publishing, Vol. 31 No. 4, pp. 775-797.
- Alghisi, A. and Saccani, N. (2015), "Internal and external alignment in the servitization journey overcoming the challenges", *Production Planning and Control*, Vol. 26 Nos 14-15, pp. 1219-1232.
- Alvarez, R.L., Martins, M.R. and Silva, M.T. (2015), "Applying the Maturity Model Concept to the Servitization Process of Consumer Durables Companies in Brazil", Journal of Manufacturing Technology Management, Vol. 26 No. 8, pp. 1086-1106.
- Auguste, B.G., Harmon, E.P. and Pandit, V. (2006), "The right service strategies for product companies", McKinsey Quarterly, Vol. 1, p. 40.
- Baik, K., Kim, K.Y. and Patel, P.C. (2019), "The internal ecosystem of high performance work system and employee service-providing capability: a contingency approach for servitizing firms", *Journal of Business Research*, Vol. 104, pp. 402-410.
- Baines, T. and Lightfoot, H.W. (2014), "Servitization of the manufacturing firm exploring the operations practices and technologies that deliver advanced services", *International Journal of Operations and Production Management*, Vol. 34 No. 1, pp. 2-35.
- Baines, T., Lightfoot, H., Peppard, J., Johnson, M., Tiwari, A., Shehab, E. and Swink, M. (2009a), "Towards an operations strategy for product-centric servitization", *International Journal of Operations and Production Management*, Vol. 29 No. 5, pp. 494-519.
- Baines, T.S., Lightfoot, H.W. and Kay, J.M. (2009b), "Servitized manufacture: practical challenges of delivering integrated products and services", *Proceedings of the Institution of Mechanical Engineers Part B-Journal of Engineering Manufacture*, SAGE Publications, Vol. 223 No. 9, pp. 1207-1215.
- Baines, T.S., Lightfoot, H.W. and Smart, P. (2012), "Servitization within manufacturing operations: an exploration of the impact on facilities practices", *Proceedings of the Institution of Mechanical Engineers Part B-Journal of Engineering Manufacture*, Vol. 226 No. B2, pp. 377-380.
- Baines, T., Lightfoot, H., Smart, P. and Fletcher, S. (2013), "Servitization of manufacture: exploring the deployment and skills of people critical to the delivery of advanced services", *Journal of Manufacturing Technology Management*, Emerald Group Publishing, Vol. 24 No. 4, pp. 637-646.
- Baines, T., Bigdeli, A.Z., Bustinza, O.F., Shi, V.G., Baldwin, J. and Ridgway, K. (2017), "Servitization: revisiting the state-of-the-art and research priorities", *International Journal of Operations and Production Management*, Vol. 37 No. 2, pp. 256-278.
- Barquet, A.P.B., de Oliveira, M.G., Amigo, C.R., Cunha, V.P. and Rozenfeld, H. (2013), "Employing the business model concept to support the adoption of product-service systems (PSS)", *Industrial Marketing Management*, Vol. 42 No. 5, pp. 693-704.
- Bastl, M., Johnson, M., Lightfoot, H. and Evans, S. (2012), "Buyer-supplier relationships in a servitized environment an examination with Cannon and Perreault's framework", *International Journal of Operations and Production Management*, Vol. 32 Nos 5-6, pp. 650-675.

81

JMTM 33,9	Beltagui, A. (2018), "A design-thinking perspective on capability development: the case of new product development for a service business model", <i>International Journal of Operations and Production Management</i> , Emerald Publishing, Vol. 38 No. 4, pp. 1041-1060.
	Belvedere, V., Grando, A. and Bielli, P. (2013), "A quantitative investigation of the role of information and communication technologies in the implementation of a product-service system", <i>International Journal of Production Research</i> , Vol. 51 No. 2, pp. 410-426.
82	Bohm, E., Eggert, A. and Thiesbrummel, C. (2017), "Service transition: a viable option for manufacturing companies with deteriorating financial performance?", <i>Industrial Marketing Management</i> , Vol. 60, pp. 101-111.
	Brax, S. (2005), "A manufacturer becoming service provider–challenges and a paradox", Managing Service Quality: An International Journal, Emerald Group Publishing, Vol. 15 No. 2, pp. 142-155.
	Brax, S.A., Calabrese, A., Ghiron, N.L., Tiburzi, L. and Grönroos, C. (2021), "Explaining the servitization paradox: a configurational theory and a performance measurement framework", <i>International Journal of Operations and Production Management</i> , Emerald Publishing, Vol. 41 No. 5, pp. 517-546.
	Calabrese, A., Levialdi Ghiron, N., Tiburzi, L., Baines, T. and Ziaee Bigdeli, A. (2019), "The measurement of degree of servitization: literature review and recommendations", <i>Production Planning and Control</i> , Taylor & Francis, Vol. 30 No. 13, pp. 1118-1135.
	Cavalieri, S. and Pezzotta, G. (2012), "Product-service systems engineering: state of the art and research challenges", <i>Computers in Industry</i> , Vol. 63 No. 4, pp. 278-288.
	Ceci, F. and Masini, A. (2011), "Balancing specialized and generic capabilities in the provision of integrated solutions", <i>Industrial and Corporate Change</i> , Oxford University Press, Vol. 20 No. 1, pp. 91-131.
	Ceschin, F. (2013), "Critical factors for implementing and diffusing sustainable product-Service systems: insights from innovation studies and companies' experiences", <i>Journal of Cleaner Production</i> , Elsevier BV, Vol. 45, pp. 74-88.
	Chen, K.H., Wang, C.H., Huang, S.Z. and Shen, G.C. (2016), "Service innovation and new product performance: the influence of market-linking capabilities and market turbulence", <i>International Journal of Production Economics</i> , Vol. 172, pp. 54-64.
	Chen, M. Chen, Y., Liu, H. and Xu, H. (2020), "Influence of information technology capability on service innovation in manufacturing firms", <i>Industrial Management and Data Systems</i> , Emerald Publishing, Vol. 121 No. 2, pp. 173-191.
	Chen, Y., Visnjic, I., Parida, V. and Zhang, Z. (2021), "On the road to digital servitization – the (dis) continuous interplay between business model and digital technology", <i>International Journal of</i> <i>Operations and Production Management</i> , Vol. 41 No. 5, pp. 694-722.
	Chrissis, M.B., Konrad, M. and Shrum, S. (2007), CMMI for Development: Guidelines for Process Integration and Product Improvement, Addison-Wesley, Boston, MA.
	CMMI Product Team (2010), CMMI for Development, Version 1.3: Improving Processed for Better Products and Services, Carnegie Mellon University, Software Engineering Institute, Pittsburgh, PA.
	Committee, P.M.I.S. (2003), Organizational Project Management Maturity Model (OPM3 <sup>TM</sup> ): Knowledge Foundation, Project Management Institute, Newtown Square, PA.
	Coreynen, W., Matthyssens, P. and Van Bockhaven, W. (2017), "Boosting servitization through digitization: pathways and dynamic resource configurations for manufacturers", <i>Industrial</i> <i>Marketing Management</i> , Vol. 60, pp. 42-53.
	Dang, B., Zhang, W., Chen, S., Feng, T. and Zhao, Y. (2019), "Antecedents of demand-side search in servitization of manufacturing firms: the critical role of service-oriented HRM practices and market capability", <i>Journal of Business and Industrial Marketing</i> , Emerald Publishing, Vol. 34 No. 8, pp. 1827-1838.

- Davies, A. (2004), "Moving base into high-value integrated solutions: a value stream approach", Industrial and Corporate Change, Vol. 13 No. 5, pp. 727-756.
- Eggert, A., Hogreve, J., Ulaga, W. and Muenkhoff, E. (2014), "Revenue and profit implications of industrial service strategies", *Journal of Service Research*, Vol. 17 No. 1, pp. 23-39.
- Eloranta, V. and Turunen, T. (2015), "Seeking competitive advantage with service infusion: a systematic literature review", *Journal of Service Management*, Vol. 26 No. 3, pp. 394-425.
- Fang, E., Palmatier, R.W. and Steenkamp, J.J.B.E.J. (2008), "Effect of service transition strategies on firm value", *Journal of Marketing*, Vol. 72 No. 5, pp. 1-14.
- Fischer, T., Gebauer, H., Gregory, M., Ren, G. and Fleisch, E. (2010), "Exploitation or exploration in service business development?", *Journal of Service Management*, Edited by Gustafsson, A., Vol. 21 No. 5, pp. 591-624.
- Forrester, E., Buteau, B. and Shrum, S. (2011), CMMI for Services: Guidelines for Superior Service, Addison-Wesley, Boston, MA.
- Gebauer, H. and Fleisch, E. (2007), "An investigation of the relationship between behavioral processes, motivation, investments in the service business and service revenue", *Industrial Marketing Management*, Vol. 36 No. 3, pp. 337-348.
- Gebauer, H., Fleisch, E. and Friedli, T. (2005), "Overcoming the service paradox in manufacturing companies", *European Management Journal*, Vol. 23 No. 1, pp. 14-26.
- Gebauer, H., Krempl, R. and Fleisch, E. (2008), "Service development in traditional product manufacturing companies", *European Journal of Innovation Management*, Vol. 11 No. 2, pp. 219-240.
- Gebauer, H., Edvardsson, B., Gustafsson, A. and Witell, L. (2010), "Match or mismatch: strategystructure configurations in the service business of manufacturing companies", *Journal of Service Research*, Vol. 13 No. 2, pp. 198-215.
- Gebauer, H., Paiola, M. and Saccani, N. (2013), "Characterizing service networks for moving from products to solutions", *Industrial Marketing Management*, Elsevier, Vol. 42 No. 1, pp. 31-46.
- Gill, J. and Johnson, P. (2002), Research Methods for Managers, Paul Chapman, London.
- Gremyr, I., Lofberg, N. and Witell, L. (2010), "Service innovations in manufacturing firms", Managing Service Quality, Vol. 20 No. 2, pp. 161-175.
- Grönroos, C. and Helle, P. (2010), "Adopting a service logic in manufacturing", *Journal of Service Management*, Vol. 21 No. 5, pp. 564-590.
- Hallstedt, S.I., Isaksson, O. and Rönnbäck, A.Ö. (2020), "The need for new product development capabilities from digitalization, sustainability, and servitization trends", *Sustainability*, Multidisciplinary Digital Publishing Institute, Vol. 12 No. 23, p. 10222.
- Hasselblatt, M., Huikkola, T., Kohtamäki, M. and Nickell, D. (2018), "Modeling manufacturer's capabilities for the Internet of Things", *Journal of Business and Industrial Marketing*, Emerald Publishing, Vol. 33 No. 6, pp. 822-836.
- Huikkola, T. and Kohtamaki, M. (2017), "Solution providers' strategic capabilities", Journal of Business and Industrial Marketing, Vol. 32 No. 5, pp. 752-770.
- Huikkola, T., Kohtamaki, M. and Rabetino, R. (2016), "Resource realignment in servitization", *Research-Technology Management*, Vol. 59 No. 4, pp. 30-39.
- Jin, D.Y., Chai, K.H. and Tan, K.C. (2014), "New service development maturity model", Managing Service Quality, Vol. 24 No. 1, pp. 86-116.
- Jovanovic, M., Raja, J.Z., Visnjic, I. and Wiengarten, F. (2019), "Paths to service capability development for servitization: examining an internal service ecosystem", *Journal of Business Research*, Elsevier, Vol. 104, pp. 472-485.
- Kanninen, T., Penttinen, E., Tinnilä, M. and Kaario, K. (2017), "Exploring the dynamic capabilities required for servitization: the case process industry", *Business Process Management Journal*, Emerald Publishing, Vol. 23 No. 2, pp. 226-247.

maturity model

Servitization

83

JMTM 33,9	Karlsson, A., Larsson, L. and Rönnbäck, A.O. (2017), "Product-service system innovation capabilities: linkages between the fuzzy front end and subsequent development phases", <i>International Journal of Production Research</i> , Vol. 56 No. 6, pp. 2218-2232.
	Khanra, S., Dhir, A., Parida, V. and Kohtamäki, M. (2021), "Servitization research: a review and bibliometric analysis of past achievements and future promises", <i>Journal of Business Research</i> , Elsevier, Vol. 131, pp. 151-166.
84	Kindström, D. and Kindstrom, D. (2010), "Towards a service-based business model - key aspects for future competitive advantage", <i>European Management Journal</i> , Vol. 28 No. 6, pp. 479-490.
	Kindström, D., Kowalkowski, C. and Sandberg, E. (2013), "Enabling service innovation: a dynamic capabilities approach", <i>Journal of Business Research</i> , Elsevier, Vol. 66 No. 8, pp. 1063-1073.
	Kindstrom, D. and Kowalkowski, C. (2009), "Development of industrial service offerings: a process framework", <i>Journal of Service Management</i> , Vol. 20 No. 2, pp. 156-172.
	Kindstrom, D. and Kowalkowski, C. (2014), "Service innovation in product-centric firms: a multidimensional business model perspective", <i>Journal of Business and Industrial Marketing</i> , Vol. 29 No. 2, pp. 96-111.
	Kindstrom, D., Kowalkowski, C. and Alejandro, T.B. (2015), "Adding services to product-based portfolios an exploration of the implications for the sales function", <i>Journal of Service</i> <i>Management</i> , Vol. 26 No. 3, pp. 372-393.
	Kohtamäki, M. (2020), "Exploring servitization through the paradox lens: coping practices in servitization", <i>International Journal of Production Economics</i> , Vol. 226, p. 107619.
	Kohtamäki, M., Rabetino, R. and Möller, K. (2018), "Alliance capabilities: a systematic review and future research directions", <i>Industrial Marketing Management</i> , Elsevier, Vol. 68, pp. 188-201.
	Kohtamäki, M., Henneberg, S.C., Martinez, V., Kimita, K. and Gebauer, H. (2019a), "A configurational

pp. 213-240. Kohtamäki, M., Parida, V., Oghazi, P., Gebauer, H. and Baines, T. (2019b), "Digital servitization

approach to servitization: review and research directions", Service Science, Vol. 11 No. 3,

- business models in ecosystems: a theory of the firm", Journal of Business Research, Elsevier, Vol. 104, pp. 380-392.
- Kowalkowski, C., Brehmer, P.O. and Kindström, D. (2009), "Managing industrial service offerings: requirements on content and processes", *International Journal of Services, Technology and Management*, Vol. 11 No. 1, pp. 42-63.
- Kowalkowski, C., Kindström, D., Alejandro, T.B., Brege, S. and Biggemann, S. (2012), "Service infusion as agile incrementalism in action", *Journal of Business Research*, Vol. 65 No. 6, pp. 765-772.
- Kowalkowski, C., Gebauer, H., Kamp, B. and Parry, G. (2017), "Servitization and deservitization: overview, concepts, and definitions", *Industrial Marketing Management*, Vol. 60, pp. 4-10.
- Kowalkowski, C., Kindstrom, D. and Gebauer, H. (2013), "ICT as a catalyst for service business orientation", *Journal of Business and Industrial Marketing*, Vol. 28 No. 6, pp. 506-513.
- Kucza, G. and Gebauer, H. (2011), "Global approaches to the service business in manufacturing companies", Journal of Business and Industrial Marketing, Vol. 26 No. 7, pp. 472-483.
- Lenka, S., Parida, V., Sjödin, D.R. and Wincent, J. (2018), "Exploring the microfoundations of servitization: how individual actions overcome organizational resistance", *Journal of Business Research*, Elsevier, Vol. 88, pp. 328-336.
- Lenka, S., Parida, V. and Wincent, J. (2017), "Digitalization capabilities as enablers of value Co-creation in servitizing firms", *Psychology and Marketing*, Vol. 34 No. 1, pp. 92-100.
- Lertsakthanakun, J., Thawesaengskulthai, N. and Pongpanich, C. (2012), "Servitization decisionmaking framework for Thai manufacturing companies", *International Journal of Business and Management*, Vol. 7 No. 12, pp. 147-158.

- Li, H., Ji, Y., Gu, X., Bao, Z. and Qi, G. (2014), "A universal enterprise manufacturing services maturity model: a case study in a Chinese company", International Journal of Computer Integrated maturity model Manufacturing, Taylor & Francis, Vol. 27 No. 5, pp. 434-449.
- Lightfoot, H.W., Baines, T. and Smart, P. (2011), "Examining the information and communication technologies enabling servitized manufacture", Proceedings of the Institution of Mechanical Engineers Part B-Journal of Engineering Manufacture, Vol. 225 No. B10, pp. 1964-1968.
- Lofberg, N., Witell, L. and Gustafsson, A. (2010), "Service strategies in a supply chain", Journal of Service Management, Vol. 21 No. 4, pp. 427-440.
- Lütjen, H., Schultz, C., Tietze, F. and Urmetzer, F. (2019), "Managing ecosystems for service innovation: a dynamic capability view", Journal of Business Research, Elsevier, Vol. 104, pp. 506-519.
- Lütjen, H., Tietze, F. and Schultz, C. (2017), "Service transitions of product-centric firms: an explorative study of service transition stages and barriers in Germany's energy market", International Journal of Production Economics, Elsevier, Vol. 192, pp. 106-119.
- Manresa, A., Prester, J. and Bikfalvi, A. (2020), "The role of servitization in the capabilities performance path", Competitiveness Review: An International Business Journal, Emerald Publishing, Vol. 31 No. 3, pp. 645-667.
- Mathieu, V. (2001), "Product services: from a service supporting the product to a service supporting the client", Journal of Business and Industrial Marketing, Vol. 16 No. 1, pp. 39-61.
- Naik, P., Schroeder, A., Ziaee Bigdeli, A. and Baines, T.S. (2017), "Enabling servitization by affordance actualization: the role of digitalization capabilities", 24th EurOMA Conference, pp. 1-10.
- Neely, A. (2009), "Exploring the financial consequences of the servitization of manufacturing", Operations Management Research, Vol. 1 No. 2, pp. 103-118.
- Neff, A.A., Hamel, F., Herz, T.P., Uebernickel, F., Brenner, W. and vom Brocke, J. (2014), "Developing a maturity model for service systems in heavy equipment manufacturing enterprises", Information and Management, North-Holland, Vol. 51 No. 7, pp. 895-911.
- Neu, W.A. and Brown, S.W. (2005), "Forming successful business-to-business services in goodsdominant firms", Journal of Service Research, Vol. 8 No. 1, pp. 3-17.
- Oliva, R. and Kallenberg, R. (2003), "Managing the transition from products to services", International Journal of Service Industry Management, Vol. 14 No. 2, pp. 160-172.
- Oliva, R., Gebauer, H. and Brann, J.M. (2012), "Separate or integrate? Assessing the impact of Separation between product and service business on service performance in product manufacturing firms", Journal of Business-to-Business Marketing, Vol. 19 No. 4, pp. 309-334.
- Paiola, M., Saccani, N., Perona, M. and Gebauer, H. (2013), "Moving from products to solutions: strategic approaches for developing capabilities", European Management Journal, Elsevier, Vol. 31 No. 4, pp. 390-409.
- Parida, V., Sjödin, D.R., Wincent, J. and Kohtamäki, M. (2014), "Mastering the transition to productservice provision insights into business models, learning activities, and capabilities", Research-Technology Management, Vol. 57 No. 3, pp. 44-52.
- Parida, V., Sjödin, D.R., Lenka, S. and Wincent, J. (2015), "Developing global service innovation capabilities how global manufacturers address the challenges of market heterogeneity", Research-Technology Management, Vol. 58 No. 5, pp. 35-44.
- Paschou, T., Rapaccini, M., Peters, C., Adrodegari, F. and Saccani, N. (2020), "Developing a maturity model for digital servitization in manufacturing firms", Proceedings on 25th International Joint Conference on Industrial Engineering and Operations Management-IJCIEOM: The Next Generation of Production and Service Systems, Springer Nature, Basingstoke p. 413.
- Perona, M., Saccani, N. and Bacchetti, A. (2017), "Research vs. Practice on manufacturing firms' servitization strategies: a gap analysis and research agenda", Systems, Multidisciplinary Digital Publishing Institute, Vol. 5 No. 1, p. 19.

85

Servitization

JMTM 33,9	Pigosso, D.C.A. and McAloone, T.C. (2016), "Maturity-based approach for the development of environmentally sustainable product/service-systems", <i>CIRP Journal of Manufacturing Science</i> and Technology, Vol. 15, pp. 33-41.
	Pigosso, D.C.A., Rozenfeld, H. and McAloone, T.C. (2013), "Ecodesign maturity model: a management framework to support ecodesign implementation into manufacturing companies", <i>Journal of</i> <i>Cleaner Production</i> , Elsevier, Vol. 59, pp. 160-173.
86	Raddats, C. and Kowalkowski, C. (2014), "A reconceptualization of manufacturers' service strategies", Journal of Business-to-Business Marketing, Taylor & Francis, Vol. 21 No. 1, pp. 19-34.
	Qi, Y., Mao, Z., Zhang, M. and Guo, H. (2020), "Manufacturing practices and servitization: the role of mass customization and product innovation capabilities", <i>International Journal of Production</i> <i>Economics</i> , Elsevier B.V., Vol. 228, 107747.
	Rapaccini, M. (2015), "Pricing strategies of service offerings in manufacturing companies: a literature review and empirical investigation", <i>Production Planning and Control</i> , Vol. 26 Nos 14-15, pp. 1247-1263.
	Raddats, C., Zolkiewski, J., Story, V.M., Burton, J., Baines, T. and Bigdeli, A.Z. (2017), "Interactively developed capabilities: evidence from dyadic servitization relationships", <i>International Journal</i> of Operations and Production Management, Vol. 37 No. 3, pp. 382-400.
	Raddats, C., Kowalkowski, C., Benedettini, O., Burton, J. and Gebauer, H. (2019), "Servitization: a contemporary thematic review of four major research streams", <i>Industrial Marketing</i> <i>Management</i> , Elsevier, Vol. 83, pp. 207-223.
	Rapaccini, M., Saccani, N., Pezzotta, G., Burger, T. and Ganz, W. (2013), "Service development in product-service systems: a maturity model", <i>Service Industries Journal</i> , Vol. 33 Nos 3-4, pp. 300-319.
	Reim, W., Parida, V. and Ortqvist, D. (2015), "Product-Service Systems (PSS) business models and tactics - a systematic literature review", <i>Journal of Cleaner Production</i> , Vol. 97, pp. 61-75.
	Reinartz, W. and Ulaga, W. (2008), "How to sell services more profitably", <i>Harvard Business Review</i> , Vol. 86 No. 12, p. 115.
	Rönnberg-Sjödin, D. (2013), "A lifecycle perspective on buyer-supplier collaboration in process development projects", <i>Journal of Manufacturing Technology Management</i> , Vol. 24 No. 2, pp. 235-256.
	Ruiz-Martín, A., Ruiz-Martín, A. and Díaz-Garrido, E. (2021), "A review of servitization theoretical foundations", <i>Journal of Industrial Engineering and Management</i> , OmniaScience, Vol. 14 No. 3, pp. 496-519.
	Schroeder, A. and Kotlarsky, J. (2015), "Digital resources and their role in advanced service provision: a VRIN analysis", <i>Spring Servitization Conference (SSC2015)</i> , pp. 67-74.
	Sjödin, D.R., Parida, V. and Wincent, J. (2016), "Value co-creation process of integrated product- services: effect of role ambiguities and relational coping strategies", <i>Industrial Marketing</i> <i>Management</i> , Elsevier, Vol. 56, pp. 108-119.
	Sjödin, D., Parida, V., Palmié, M. and Wincent, J. (2021), "How AI capabilities enable business model innovation: Scaling AI through co-evolutionary processes and feedback loops", <i>Journal of</i> <i>Business Research</i> , Elsevier, Vol. 134, pp. 574-587.
	Sklyar, A., Kowalkowski, C., Tronvoll, B. and Sörhammar, D. (2019), "Organizing for digital servitization: a service ecosystem perspective", <i>Journal of Business Research</i> , Elsevier, Vol. 104.

Smith, L., Maull, R. and Ng, I.C. (2014), "Servitization and operations management: a service dominantlogic approach", *International Journal of Operations and Production Management*, Vol. 34 No. 2, pp. 242-269.

pp. 450-460.

Sousa, R. and da Silveira, G.J.C. (2017), "Capability antecedents and performance outcomes of servitization: differences between basic and advanced services", *International Journal of Operations and Production Management*, Emerald Publishing, Vol. 37 No. 4, pp. 444-467.

- Story, V.M., Raddats, C., Burton, J., Zolkiewski, J. and Baines, T. (2017), "Capabilities for advanced services: a multi-actor perspective", *Industrial Marketing Management*, Vol. 60, pp. 54-68.
- Tranfield, D., Denyer, D. and Smart, P. (2003), "Towards a methodology for developing evidenceinformed management knowledge by means of systematic review", *British Journal of Management*, Wiley Online Library, Vol. 14 No. 3, pp. 207-222.
- Tukker, A. (2004), "Eight types of product–service system: eight ways to sustainability? Experiences from SusProNet", *Business Strategy and the Environment*, Wiley Online Library, Vol. 13 No. 4, pp. 246-260.
- Tuli, K.R., Kohli, A.K. and Bharadwaj, S.G. (2007), "Rethinking customer solutions: from product bundles to relational processes", *Journal of Marketing*, SAGE Publications Sage CA: Los Angeles, CA, Vol. 71 No. 3, pp. 1-17.
- Turunen, T. and Finne, M. (2014), "The organisational environment's impact on the servitization of manufacturers", *European Management Journal*, Vol. 32 No. 4, pp. 603-615.
- Ulaga, W. and Reinartz, W.J. (2011), "Hybrid offerings: how manufacturing firms combine goods and services successfully", *Journal of Marketing*, Vol. 75 No. 6, pp. 5-23.
- Valtakoski, A. and Witell, L. (2018), "Service capabilities and servitized SME performance: contingency on firm age", *International Journal of Operations and Production Management*, Emerald Publishing, Vol. 38 No. 4, pp. 1144-1164.
- Vandermerwe, S. and Rada, J. (1988), "Servitization of business: adding value by adding services", *European Management Journal*, Vol. 6 No. 4, pp. 314-324.
- Wei, F., Feng, N., Yang, S. and Zhao, Q. (2020), Cleaner Production, Elsevier, Vol. 262, 121431.
- Wikström, K., Hellström, M., Artto, K., Kujala, J. and Kujala, S. (2009), "Services in project-based firms–Four types of business logic", *International Journal of Project Management*, Elsevier, Vol. 27 No. 2, pp. 113-122.
- Wise, R. and Baumgartner, P. (1999), "Go downstream: the new profit imperative in manufacturing", *Harvard Business Review*, Vol. 77 No. 5, pp. 133-141.
- Yan, K., Cheng, T.E., Li, G. and Wei, Z. (2019), "Overcoming the service paradox by leveraging organizational design and cultural factors: a combined configuration and contingency approach", *IEEE Transactions on Engineering Management*, IEEE, Vol. 68 No. 2, pp. 498-512.
- Yin Robert, K. (1994), Case Study Research: Design and Methods, Sage Publications, London.

#### **Corresponding author**

Koji Kimita can be contacted at: kimita@tmi.t.u-tokyo.ac.jp

maturity model

Servitization

87